

CSE 167:
Introduction to Computer Graphics
Lecture #3: GLSL

Jürgen P. Schulze, Ph.D.
University of California, San Diego
Fall Quarter 2020

Announcements

- ▶ Homework Project I due October 25

GLSL in Practice

- ▶ Real Time 3D Demo C++/OpenGL/GLSL Engine

<http://www.youtube.com/watch?v=9N-kgCqy2xs>



Lecture Overview

- ▶ **Programmable Shaders**
 - ▶ Vertex Programs
 - ▶ Fragment Programs
 - ▶ GLSL

Programmable Shaders in OpenGL

- ▶ Initially, OpenGL only had a fixed-function pipeline for shading
- ▶ Programmers wanted more flexibility, similar to programmable shaders in raytracing software (term “shader” first introduced by Pixar in 1988)
- ▶ First shading languages came out in 2002:
 - ▶ **Cg** (C for Graphics, created by Nvidia)
 - ▶ **HLSL** (High Level Shader Language, created by Microsoft)
- ▶ They supported:
 - ▶ **Vertex shaders**: allowed modification of geometry
 - ▶ **Fragment shaders**: allowed per-pixel shading

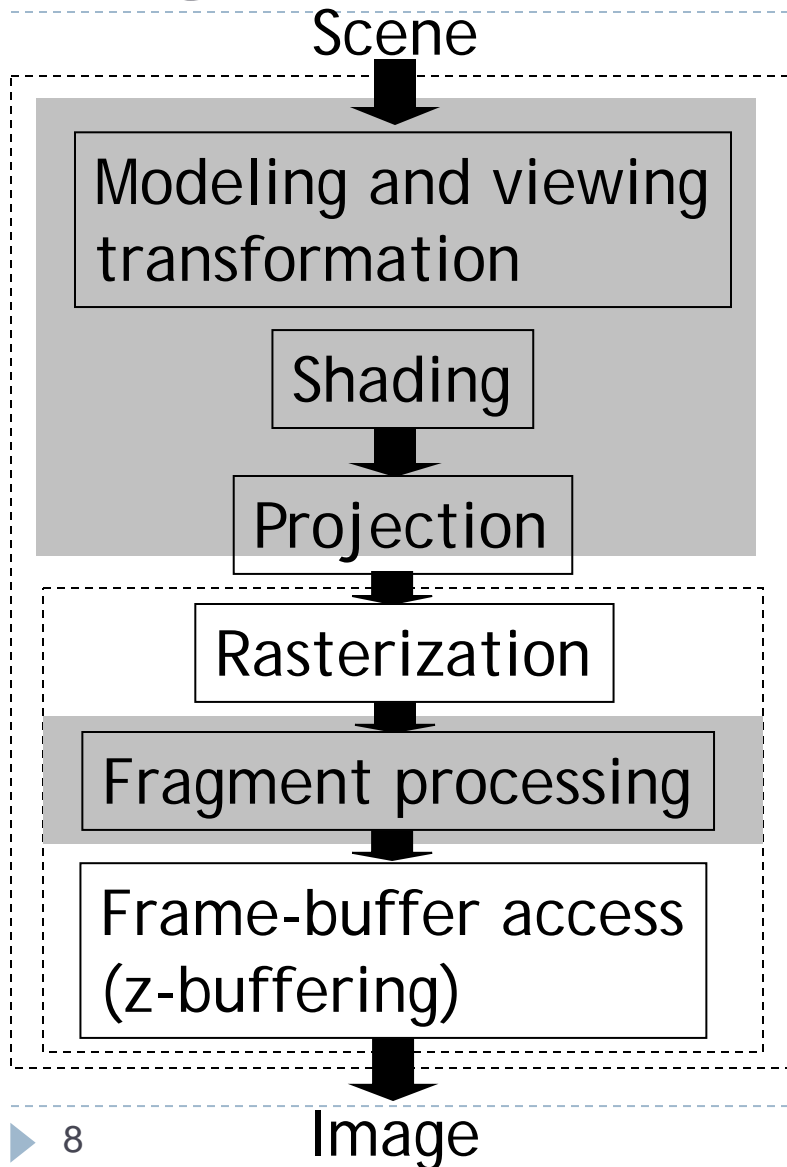
Programmable Shaders in OpenGL

- ▶ OpenGL 2.0 supported the OpenGL Shading Language (GLSL) in 2003
- ▶ OpenGL 3.0 (2011) deprecates fixed rendering pipeline and immediate mode
- ▶ **Geometry shaders** were added in OpenGL 3.2
- ▶ **Tessellation shaders** were added in OpenGL 4.0
- ▶ **Compute shaders** were added in OpenGL 4.2
- ▶ Programmable shaders allow real-time:
Shadows, environment mapping, per-pixel lighting, bump mapping, parallax bump mapping, HDR, etc.

Shader Programs

- ▶ Programmable shaders consist of shader programs
- ▶ Written in a **shading language**
 - ▶ Syntax similar to C language
- ▶ Each shader is a separate piece of code in a separate ASCII text file
- ▶ Shader types:
 - ▶ Vertex shader
 - ▶ Tessellation shader
 - ▶ Geometry shader
 - ▶ Fragment shader (a.k.a. pixel shader)
- ▶ The programmer can provide any number of shader types to work together to achieve a certain effect
- ▶ If a shader type is not provided, OpenGL's fixed-function pipeline is used

Programmable Pipeline



▶ Executed once per vertex:

- ▶ Vertex Shader
- ▶ Tessellation Shader
- ▶ Geometry Shader

▶ Executed once per fragment:

- ▶ Fragment Shader

Vertex Shader

- ▶ Executed once per vertex
- ▶ Cannot create or remove vertices
- ▶ Does not know the primitive it belongs to
- ▶ Replaces functionality for
 - ▶ Model-view, projection transformation
 - ▶ Per-vertex shading
- ▶ If you use a vertex program, you need to implement behavior for the above functionality in the program!
- ▶ Typically used for:
 - ▶ Character animation
 - ▶ Particle systems

Tessellation Shader

- ▶ Executed once per primitive (triangle, quad, etc.)
- ▶ Generates new primitives by subdividing each line, triangle or quad primitive
- ▶ Typically used for adapting visual quality to the required level of detail → recursive subdivision
 - ▶ For instance, for automatic tessellation of Bezier curves and surfaces

Geometry Shader

- ▶ Executed once per primitive (triangle, quad, etc.)
- ▶ Can create new graphics primitives from output of tessellation shader (e.g., points, lines, triangles)
 - ▶ Or it can remove the primitive
- ▶ Typically used for:
 - ▶ Per-face normal computation
 - ▶ Easy wireframe rendering
 - ▶ Point sprite generation: turn OpenGL points into geometry
 - ▶ Shadow volume extrusion
 - ▶ Single pass rendering to a cubic shadow map
 - ▶ Marching cubes for iso-surfaces
 - ▶ Automatic mesh complexity modification

Fragment Shader

- ▶ A.k.a. Pixel Shader
- ▶ Executed once per fragment
- ▶ Cannot access other pixels or vertices
 - ▶ Makes execution highly parallelizable
- ▶ Computes color, opacity, z-value, texture coordinates
- ▶ Typically used for:
 - ▶ Per-pixel shading (e.g., Phong shading)
 - ▶ Advanced texturing
 - ▶ Bump mapping
 - ▶ Shadows

Compute Shader

- ▶ Not part of the graphics pipeline
- ▶ Have no user-defined inputs and no outputs
- ▶ Results written to an image or shader storage block
- ▶ More info:
 - ▶ https://www.opengl.org/wiki/Compute_Shader

GLSL Data Types

- ▶ **float**

- ▶ vec2, vec3, vec4: floating point vector in 2D, 3D, 4D
- ▶ mat2, mat3, mat4: 2x2, 3x3, 4x4 floating point matrix

- ▶ **int**

- ▶ ivec2, ivec3, ivec4: integer vector

- ▶ **bool**

- ▶ bvec2, bvec3, bvec4: boolean vector

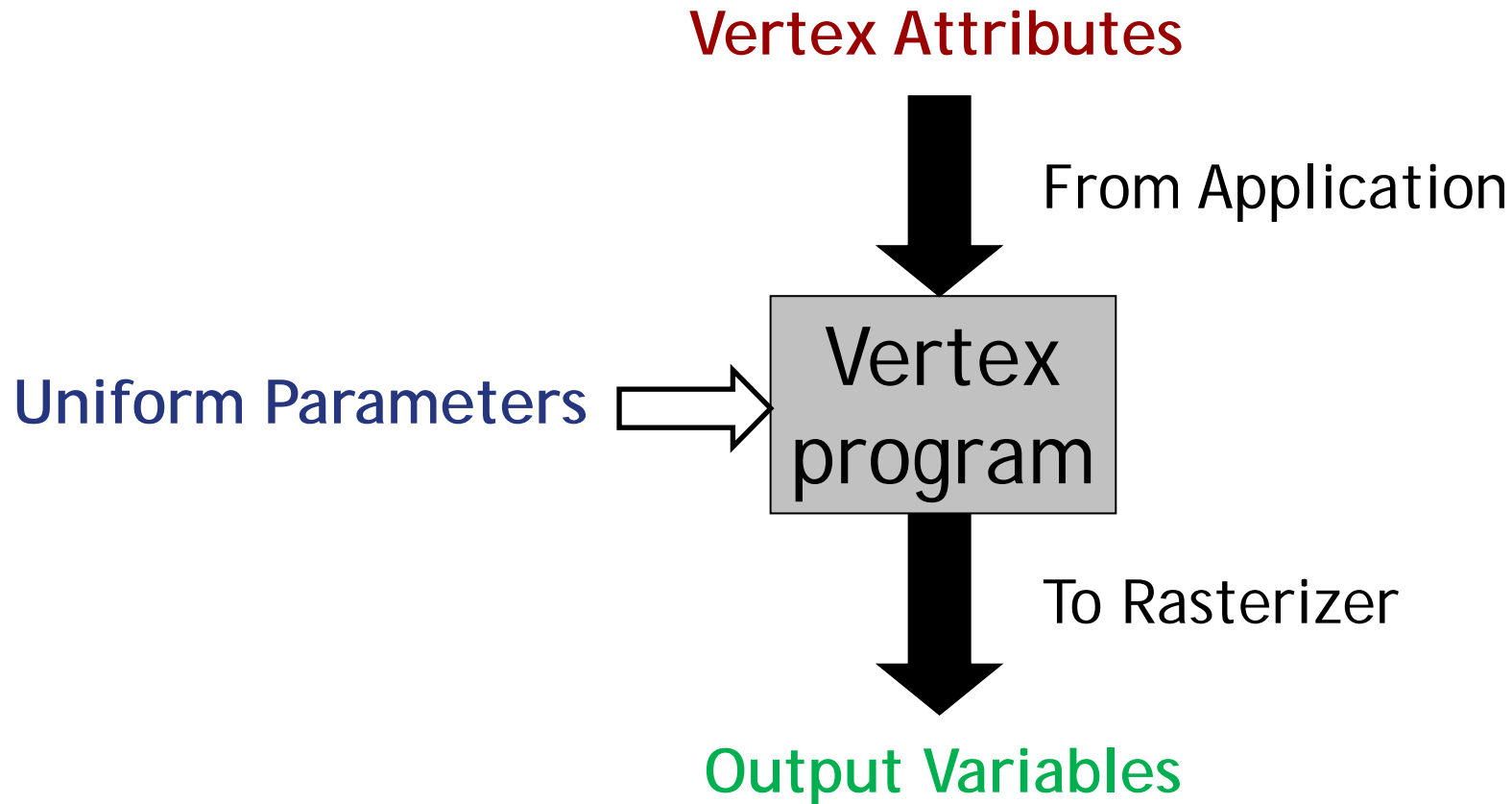
- ▶ **sampler: represent textures**

- ▶ sampler1D, sampler2D, sampler3D: 1D, 2D and 3D texture
- ▶ samplerCube: Cube Map texture
- ▶ sampler1Dshadow, sampler2Dshadow: 1D and 2D depth-component texture

Lecture Overview

- ▶ Programmable Shaders
 - ▶ Vertex Programs
 - ▶ Fragment Programs
 - ▶ GLSL

Vertex Programs



Vertex Attributes

- ▶ Declared using the `attribute` storage classifier
- ▶ Different for each execution of the vertex program
- ▶ Can be modified by the vertex program
- ▶ Example:
 - ▶ `attribute float myAttrib;`

Uniform Parameters

- ▶ Declared by `uniform` storage classifier
- ▶ Normally the same for all vertices
- ▶ Read-only

Uniform Parameters

- ▶ Set by the application
- ▶ Should not be changed frequently
 - ▶ Especially not on a per-vertex basis!
- ▶ To access, use `glGetUniformLocation`, `glUniform*` in application
- ▶ Example:
 - ▶ In shader declare
`uniform float a;`
 - ▶ Set value of `a` in application:
`GLuint p = ...; // handle of shader program`
 - ▶ `GLint i = glGetUniformLocation(p, "a");`
`// returns location of a`
 - ▶ `glUniform1f(i, 1.0f); // set value of a to 1`

Vertex Programs: Output Variables

- ▶ Required output: homogeneous vertex coordinates

`vec4 gl_Position`

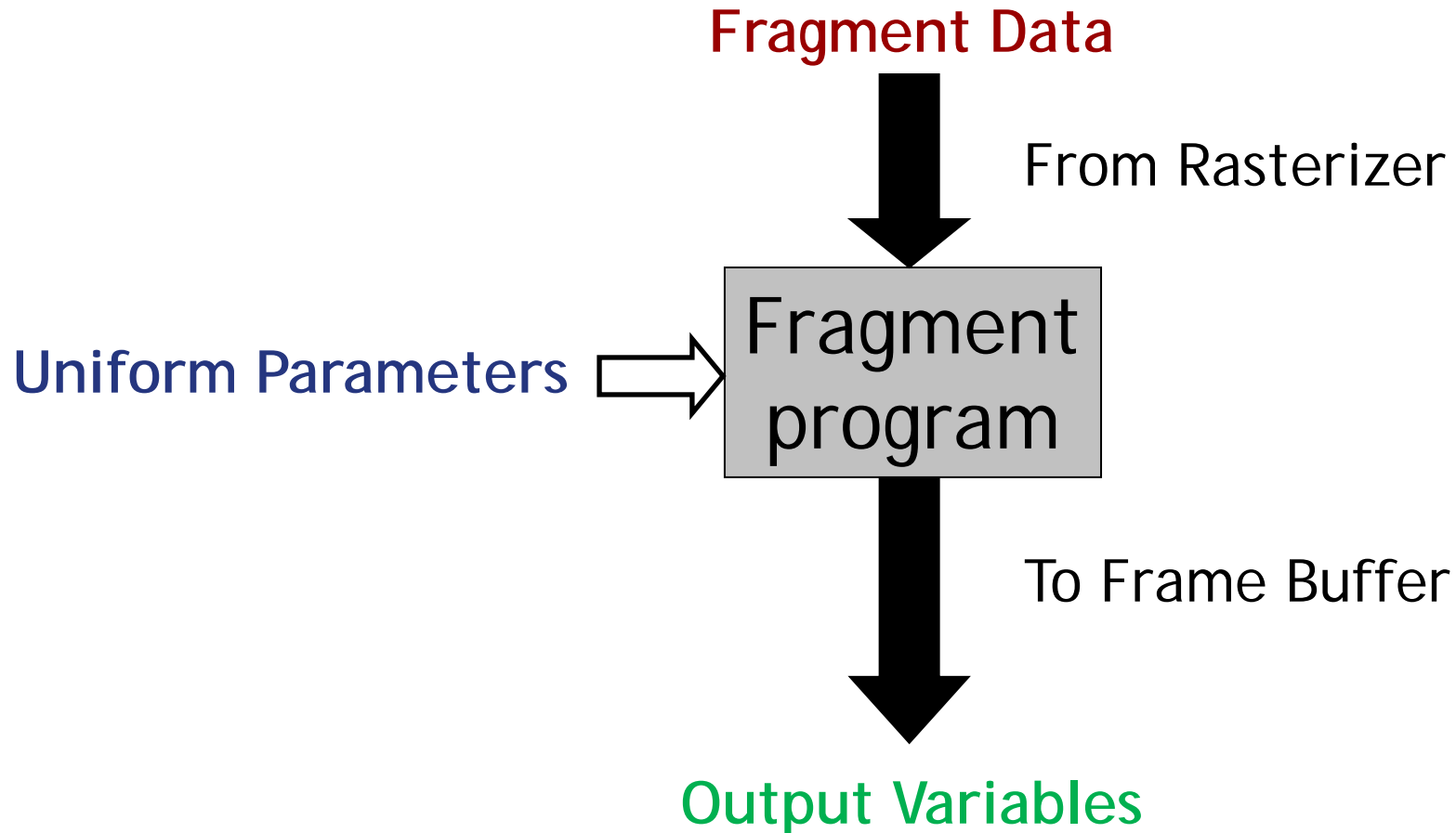
- ▶ **out** output variables

- ▶ Mechanism to send data to the fragment shader
- ▶ Will be interpolated during rasterization
- ▶ Fragment shader gets interpolated data
- ▶ Example: `out vec4 vertex_color;`

Lecture Overview

- ▶ Programmable Shaders
 - ▶ Vertex Programs
 - ▶ **Fragment Programs**
 - ▶ GLSL

Fragment Programs



Fragment Data

- ▶ Changes for each execution of the fragment program
- ▶ Fragment data includes interpolated variables from vertex shader
 - ▶ Allows data to be passed from vertex to fragment shader
 - ▶ Specified with `in` parameter

Uniform Parameters

- ▶ Same as in vertex programs

Output Variables

- ▶ Pre-defined output variables:
 - ▶ `vec4 gl_FragColor`
 - ▶ `float gl_FragDepth`
- ▶ OpenGL writes these to the frame buffer

Built-In GLSL Functions

- ▶ dot: dot product
- ▶ cross: cross product
- ▶ texture2D: used to sample a texture
- ▶ normalize: normalize a vector
- ▶ clamp: clamping a vector to a minimum and a maximum

Simple GLSL Shader

Vertex Shader: vertex.glsl

```
in vec3 vPosition;

void main()
{
    gl_Position = vec4(vPosition,1.0);
}
```

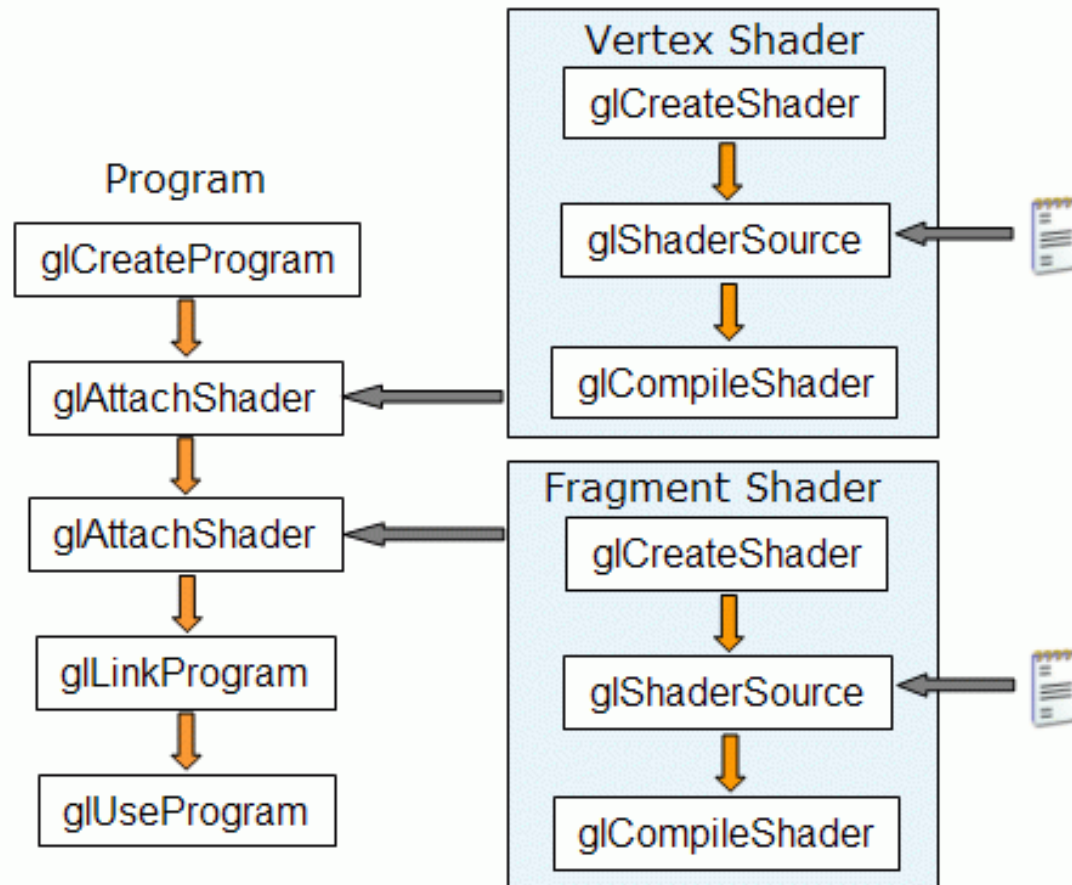
Fragment Shader: fragment.glsl

```
out vec4 color;

void main()
{
    color = vec4(1.0,1.0,1.0,1.0);
}
```

Source: <http://www.codeincodeblock.com/2013/05/introduction-to-modern-opengl-3x-with.html>

Loading Shaders in OpenGL



Gabriel Zachmann, Clausthal University

Loading a Shader

```
GLuint loadShader(char *shaderFile, GLenum type)
{
    std::ifstream in(shaderFile);
    std::string src= "";
    std::string line="";
    while(std::getline(in,line))
        src += line + "\n";
    std::cout << src;
    GLuint shader;
    GLint compiled;
    shader = glCreateShader(type);

    const char* source = src.c_str();
    glShaderSource(shader,1,&source,NULL);
    glCompileShader(shader);
    if(!shader)
    {
        std::cerr << "Could not compile the shader";
        return 0;
    }
    return shader;
}
```

Create Shader Program

```
GLuint createShaderProgram()  
{  
    GLuint vertexShader,fragmentShader;  
    GLint linked;  
  
    vertexShader = loadShader("vertex.glsl",GL_VERTEX_SHADER);  
    fragmentShader = loadShader("fragment.glsl",GL_FRAGMENT_SHADER);  
    if(!vertexShader || !fragmentShader) return 0;  
  
    programId=glCreateProgram();  
    if(!programId)  
    {  
        std::cerr << "could not create the shader program";  
        return 0;  
    }  
    glAttachShader(programId,vertexShader);  
    glAttachShader(programId,fragmentShader);  
  
    glBindAttribLocation(programId,0,"vPosition");  
    glLinkProgram(programId);  
    glGetProgramiv(programId,GL_LINK_STATUS,&linked);  
    if(!linked)  
    {  
        std::cerr << "could not link the shader";  
        return 0;  
    }  
    glUseProgram(programId);  
  
    return programId;  
}
```

Load a Triangle

```
static void LoadTriangle()
{
    // make and bind the VAO
    glGenVertexArrays(1, &gVAO);
    glBindVertexArray(gVAO);

    // make and bind the VBO
    glGenBuffers(1, &gVBO);
    glBindBuffer(GL_ARRAY_BUFFER, gVBO);

    // Put the three triangle vertices into the VBO
    GLfloat vertexData[] = {
        //   X       Y       Z
        0.0f, 0.8f, 0.0f,
        -0.8f, -0.8f, 0.0f,
        0.8f, -0.8f, 0.0f,
    };
    glBufferData(GL_ARRAY_BUFFER, sizeof(vertexData), vertexData, GL_STATIC_DRAW);
    glEnableVertexAttribArray(0);
    glVertexAttribPointer(0, 3, GL_FLOAT, GL_FALSE, 0, NULL);

    // unbind the VBO and VAO
    glBindBuffer(GL_ARRAY_BUFFER, 0);
    glBindVertexArray(0);
}
```

Render

```
// draws a single frame
static void Render(GLFWwindow* MainWindow)
{
    // clear everything
    glClearColor(0, 0, 0, 1); // black
    glClear(GL_COLOR_BUFFER_BIT);
    // bind the VAO (the triangle)
    glBindVertexArray(gVAO);
    // draw the VAO
    glDrawArrays(GL_TRIANGLES, 0, 3);
    // unbind the VAO
    glBindVertexArray(0);
    // swap the display buffers
    glfwSwapBuffers(MainWindow);
}
```


Initialize OpenGL Window

```
// initialize GLFW
if(!glfwInit()) {cerr << "glfwInit failed" << endl; exit();}

// open a window with GLFW
glfwWindowHint(GLFW_OPENGL_FORWARD_COMPAT, GL_TRUE);
glfwWindowHint(GLFW_OPENGL_PROFILE, GLFW_OPENGL_CORE_PROFILE);
glfwWindowHint(GLFW_CONTEXT_VERSION_MAJOR, 4);
glfwWindowHint(GLFW_CONTEXT_VERSION_MINOR, 2);
glfwWindowHint(GLFW_RESIZABLE, GL_TRUE);
MainWindow = glfwCreateWindow((int)SCREEN_SIZE.x, (int)SCREEN_SIZE.y,
    "Intro OpenGL with Shader",NULL,NULL);

if(!MainWindow) {cerr << "glfwOpenWindow failed" << endl; exit();}

// GLFW settings
glfwMakeContextCurrent(MainWindow);

// initialize GLEW
if(glewInit() != GLEW_OK) {cerr << "glewInit failed" << endl; exit(); }

// make sure OpenGL version 3.2 API is available
if(!GLEW_VERSION_4_2) {cerr << "OpenGL 4.2 API is not available." << endl; exit();}
```

Load Shaders and Render

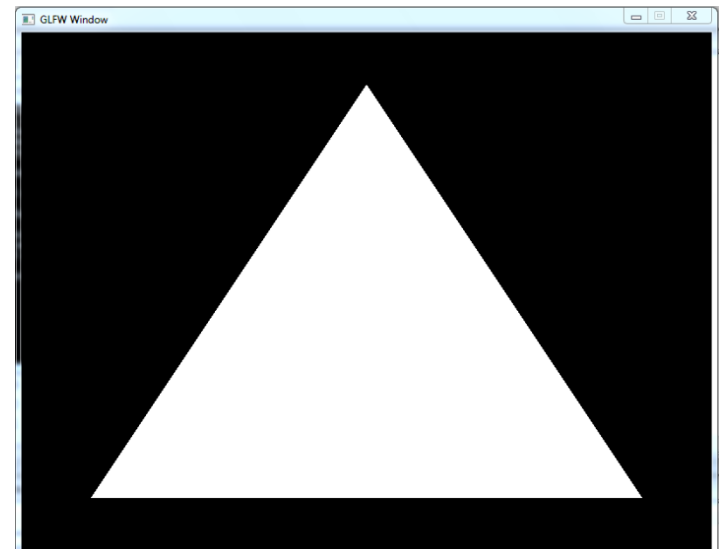
```
// load vertex and fragment shaders into opengl

LoadShaders();
if(!createShaderProgram())
{
    cerr << "Could not create the shaders";
}

// create buffer and fill it with the points of the triangle
LoadTriangle();

// run while the window is open
while(GLFW_GetWindowAttrib(window, GLFW_FOCUSED))
{
    while(!glfwWindowShouldClose(MainWindow))
    {
        // process pending events
        glfwPollEvents();
        // draw one frame
        Render(MainWindow);
    }

    // clean up and exit
    glfwTerminate();
}
```



Lighting with GLSL

- ▶ Tutorial for diffuse lighting with a point light
 - ▶ <http://www.tomdalling.com/blog/modern-opengl/06-diffuse-point-lighting/>

